

Dynamic Grouping Methods for Multi-View Clustering

S. Suresh Babu^{#1}, G. Varaprasad Rao^{#2}

#1SE, Nova College of Engineering & Technology, Vegavaram, Jangareddy Gudem, #2Msc, Mphil, M-Tech, Associate Professor, Nova College of Engineering & Technology, Vegavaram. Jangareddy Gudem.

Abstract: Resemblance between a couple of articles could be portrayed either expressly or most likely. In this paper, we present a novel multi-perspective based similitude measure and two related pressing systems. The genuine refinement between a common difference/closeness measure and our own particular specific is that the past uses basically a solitary perspective, which is the root, while the late uses different varying perspectives, which are things recognized to not be in the same get-together with the two articles being measured. Utilizing different perspectives, more instructive assessment of similitude could be fulfilled. A novel multi-perspective based resemblance measure and two related social event calendars are proposed. The rule capability of the novel schema from the current one is that it utilizes basically single perspective point for social affair also where as in Multi-Viewpoint Based Similarity Measure utilizes different arranged perspectives, which are things and are obliged to not be in the same get-together with two articles being measured. Utilizing different perspectives, all the all the more enlightening examination of likeness could be attained. The two articles to be measured must be in the same social affair, while the focuses from where to make this estimation must be outside of the bunch. This is called as Multi-viewpoint based Similarity, or MVS. In point of view of this novel structure two measure points of confinement are proposed for report packaging. We separated this grouping figuring and different measures to attest the execution of multi-viewpoint bunching.

Index Terms: Multi-View Clustering, Clustering, Single representation.

1. Introduction

Gathering is a champion amongst the most interesting and basic subjects in data mining. The purpose of packing is to find inalienable structures in data, and orchestrate them into genuine subgroups for further study and examination. There have been various gathering figurings disseminated reliably. They may be proposed for greatly distinctive investigation fields, and made using totally different systems and strategies.

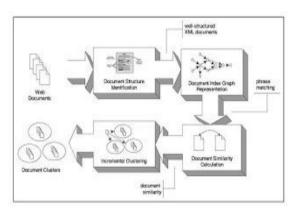


Figure 1. Data clustering analysis

It is the habitually utilized allotted bunching consider a part of practice. A trade late investigative exchange communicates that k-means is the most loved include that specialists the related fields decide to utilize. Unnecessary to say, k-proposes has more than a couple of key is purposes of enthusiasm, case in point, affectability to acquaintance and with gathering size, and its execution may be more shocking than other state-of-the-symbolization reckonings in different spaces. Despite that, its effectiveness, understandability and flexibility are the purposes for its colossal qualification. An estimation without barely lifting a finger of usage in the lion's offer of utilization circumstances could be alluring over bound together with better execution in a few cases however constrained use due to

©IJRSSET 29

high intricacy. The strategy for likeness measure has to an extraordinary degree vital effect in the achievement or dissatisfaction of a gathering system. Our first target is to center a novel system for measuring closeness between information addresses in needing and high-dimensional extent, especially substance reports. From the proposed closeness measure, we then detail new grouping perfect model works and present their diverse gathering numbers, which are rapid and adaptable like k-means, however are besides fit for giving decision and predictable execution.

2. BACKGROUND WORK

Every one record in a corpus contrasts with a 'M'-dimensional vector D, where 'M' is the total number of terms that the record corpus has. Record vectors are consistently subjected to some weighting arrangements, for instance, the standard Term Recurrence Inverse Document Frequency (TF-IDF), and institutionalized to have unit length.

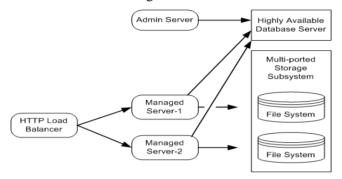


Figure 2. Data management operations in multi-dimensional

The standard importance of collection is to driving force data objects into specific gatherings such that the intra-cluster closeness and also the between bundle distinction is increased. The target of k-means is to minimize the Euclidean partition between objects of a group and that assemble's centroid. Then again for data in a sparse and high-dimensional space, for instance, that in record gathering, cosine resemblance is more extensively used. It is moreover a well known resemblance score in substance mining and information recuperation. Speculative analyzation and precise cases exhibit that MVS is conceivably more suitable for substance records than the well known cosine similarity. In light of MVS, two standard limits, IR and IV, and their different gathering counts, MVSC-IR and MVSC-IV, have been introduced.

3. MULTI-VIEWPOINT BASED SIMILARITY

The cosine similarity may be imparted in the going with structure without changing its hugeness:

$$Sim(di, dj) = cos(di-0, dj-0) = (di-0)t (dj-0)$$

where 0 is vector 0 that addresses the root point. The similitude between two records di and dj is dead arranged w.r.t. the point between the two focuses when looking from the earliest starting point stage. To build an interchange considered similarity, it is conceivable to utilize more than unrivaled perspective. We may have an all the more right examination of how close or far off a couple of focuses are, whether we take a gander at them from different diverse perspectives. From a third point dh, the headings and segments to di and dj are exhibited freely by the refinement vectors (di - dh) and (dj - dh). A supposition of pack collaborations has been made going before the measure. The two articles to be measured must be in the same gathering, while the exhibits from where make this estimation must be outside of the social occasion. We call this proposal the Multi-Viewpoint based Similarity, or MVS. Beginning here onwards, we will demonstrate the proposed similarity measure between two record vectors di and dj by Mvs(di, dj |di, dj \in sr), or out of the blue Mvs(di,).

Two veritable record datasets are utilized as illustrations within this credibility test. The crucial is reuters7, a subset of the lauded social occasion, Reuters-21578 Distribution 1.0, of Reuter's newswire articles1. Reuters-21578 is a champion amongst the most thoroughly utilized test social occasion for substance strategy. In our credibility test, we picked 2,500 records from the best 7 classes: "acq", "savage", "enrapture", "win", "cash fx", "ship" and "exchange" to structure reuters7. A rate of the reports may show up in more than one request. The second dataset is k1b, a collection of 2,340 site pages from the Yahoo! subject element skeleton, including 6 centers: "wellbeing", "redirection",

"sport", "managerial issues", "tech" and "business". The two datasets were preprocessed by top-word clearing and stemming. In like manner, we uprooted words that show up in under two records or more than 99.5% of the aggregate number of documents. At long last, the archives were weighted by TF-IDF and systematized to unit vector r.

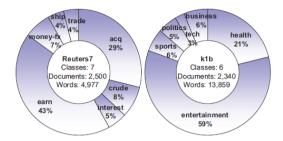


Figure 3. Characteristics of the Willing process in clustering

4. PROPOSED METHODOLOGY

Data Preprocessing: In this module the preprocessing of database is completed. Preprocessing is the stage to evacuate stop words, stemming and ID of extraordinary words in report. ID of extraordinary words in the report is fundamental for gathering of report with likeness measure. Likewise after that we remove the stop words that is the non enlightening word for example the, end, have, more et cetera. We need to execute those stop words for finding such similarity between records. estimation is a strategy of phonetic institutionalization, in which the variety sorts of an idiom are diminished to a regular structure, case in point,

- Removal of expansion to make word stem
- · Grouping words
- Increase the significance

Case: affiliation, affiliations, connective -> partner (root word). Multi point of view point Based Similarity measure tally (MVS) The cosine closeness, could be conveyed in the copying structure without changing its significance where 0 is vector 0 that addresses the ginning point. As showed by this comparison, the measure takes 0 as one and simply reference.

5. EXPERIMENTAL EVALUATION

The going with gathering schedules:

- Spkmeans: round k-infers
- Mvsc-IR: refinement of Spkmeans by MVSC-IR
- r-mvsc-IV : refinement of Spkmeans by MVSC-IV
- MVSC-IR: run of the mill MVSC using establishment IR
- MVSC-IV: run of the mill MVSC using establishment IV likewise two new chronicle gathering philosophies that don't use any particular sort of equivalence measure: NMF: Non-negative Matrix Factorization framework NMF-NCW: Normalized Cut Weighted NMF were incorporated in the execution correspondence. Exactly when used as a refinement for Spkmeans, the figurings. rmvsc-IR and rmvsc-IV worked particularly on the yield consequence of Spkmeans.

The social affair assignment passed on by Spkmeans was utilized as presentation for both rmvscir in like manner rmvsc-IV. We besides researched the execution of the first MVSC-IR and MVSC-IV further on the new datasets. Besides, it would be intriguing to perceive how they and their Spkmeans-introduced structures toll against one another. the quality in strong and underlined is the best among the results returned by the include, while the respect robust just is the second to best. From the tables, a few perceptions could be made. Firstly, MVSC-IR and

MVSC-IV keep showwing they are remarkable gathering figurings by beating different systems reliably.

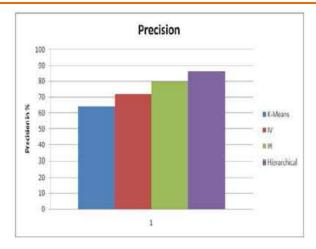


Figure 4. Comparison results of the processing of multi-view clustering reports

They are always the best in every examination of Tdt2. The second wisdom, which is likewise the crucial target of this observational study, is that by applying MVSC to refine the yield of round k-means, social occasion results are updated for the most part. Both rmvsc-IR also rmvsc-IV lead to higher Nmis and Accuracies than Spkmeans in all the cases.

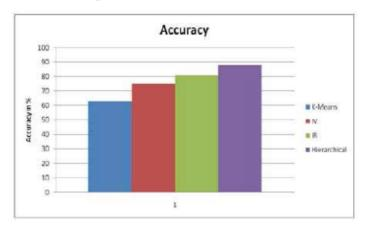


Figure 5. Comparison results of the accuracy in data clusters

There are basically a little number of cases in the two tables that rmvsc could be discovered superior to MVSC. This sensation, in any case, is sensible. Given a region impeccable result returned by round k-proposes, rmvsc estimations as a refinement method would be obliged by this territory flawless itself and, subsequently, their pursuit space may be constrained. The essential MVSC numbers, then again, are not subjected to this dedication, and can take after the pursuit trajectory of their target limit from the earliest starting point. Henceforth, while execution change in the wake of refining round k-construes' result by MVSC shows the fittingness of MVS and its model breaking points for report grouping, this insight without a doubt essentially reaffirms.

6. CONCLUSION

In this paper propose a Multi perspective point-based Similarity measuring schema, named MVS. The Theoretical dissection besides right outlines relates to that MVS is likely more robust for records than the acclaimed cosine comparability. Two measure limits, IR and IV and the differentiating social event tallies MVSC-IR and MVSC-IV have been shown in this paper. The proposed numbers MVSC-IR and MVSC-IV demonstrates that they could manage the cost of fundamentally praiseworthy social affair execution, when separated and other state-of-the-craftsmanship gathering frameworks that utilize novel timetables for likeness measure on a liberal number of report information sets stowed away by unique assessment estimations. The vital bit of our paper is to present the crucial considered likeness measure from different perspectives. Further the proposed reason limits for diverse leveled grouping estimations would likewise be achievable for applications .At last we have demonstrated the application of MVS and its clustering figurings for substance information.

REFERENCES

- [1] "Combining with Mult Acess Viewpoint based on particular Measure", IEEE TRANSACTIONS-2011.
- [2] X. Wu, V. Kumar, J. Ross Quinlan, J. Ghosh, Q. Yang, Motoda.H, Mclachlan.G.J., S. Yu, Z.-H., "Main 10 calculations in info-mining," Knowl. Inf. Syst. page. 1/37, 2007.
- [3] I. Guyon, U. von Luxburg, and R. C. Williamson, "Grouping: Science or Art" Workshop on Clustering Theory, 2009.
- [4] C. D. Manning, P. Raghavan, and H. Sch "utze, An Introduction toinformation Retrieval. Press, Cambridge U., 2009.
- [5] C. Ding, X. He, H. Zha, M. Gu, and H. Simon, "A min-max cut calculation for chart dividing and information grouping," in IEEE ICDM, 2001, pp. 107–114.
- [6] R. Meo, D. Ienco, R.g. Pensa, "Connection Based Distance Learning for Categorical Data Clustering," Proc. Eighth Int'l Symp. Adroit Data Analysis(ida).
- [7] H. Chim and X. Deng, "Effective Phrase-Based Document Similarity for Clustering". IEEE Transactions-2011.
- [8] M. Pelillo, Which are derived from Viewpoints from amusement hypothesis Proc. of the NIPS Workshop on Clustering Theory, 2009.
- [9] D. Lee and J. Lee, "Dynamic difference measure for help based bunching," IEEE Trans. on Knowl. what's more Data Eng., vol. 22, no. 6, pp. 900–905